

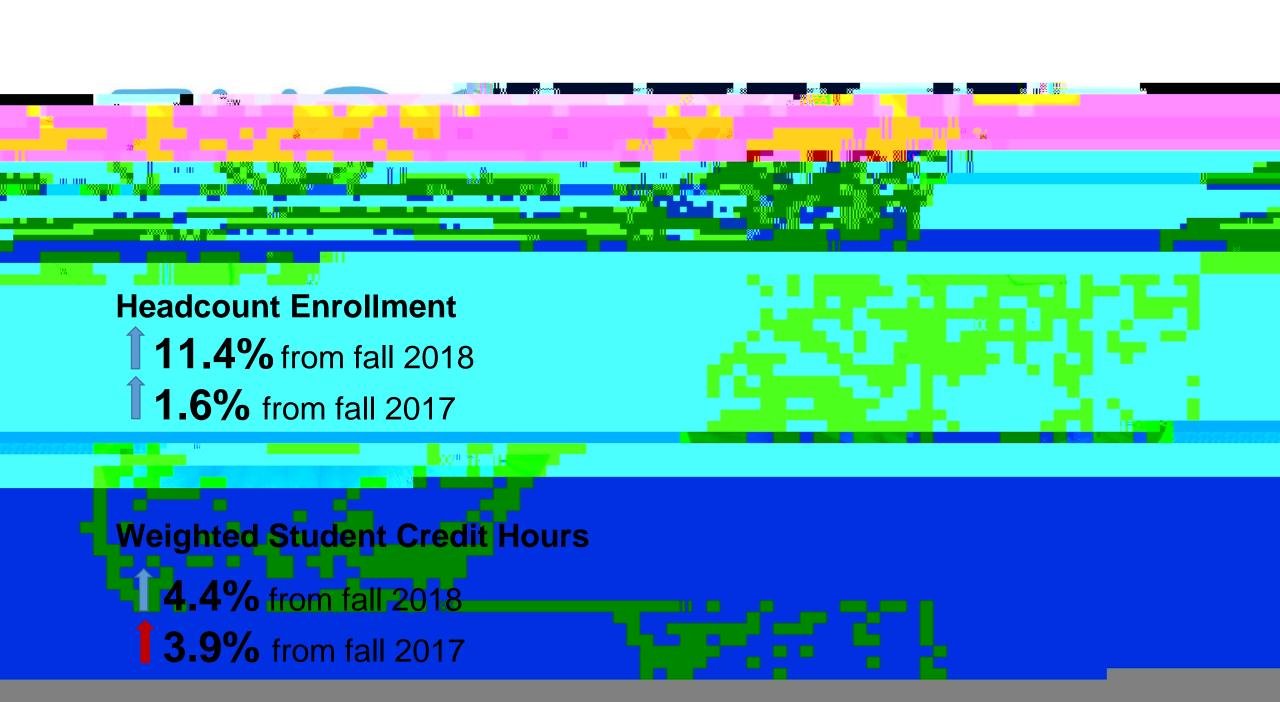
### Western Nevada College

Institutional Advisory Council

STATE OF THE COLLEGE

**FALL 2019** 





### **STUDENT BODY- FALL 2019**



**Veterans – 5%** 

Enrolled in at least one online class – 46%

**Enrolled in 100% online classes – 23%** 

Students with disabilities – 6%

Enrolled in developmental education – 21%

**Degree seeking eligible for federal Pell grants – 41%** 

Minority students – 34%

Ages 18 to 24 – 43%

Part time – 66%, Full Time – 34%

Women - 57%, Men - 43%

: Degree Séektag Students: 11997 Potation : List -This is the largest group of students on campus

50% are full-time 50% are part-time

Workforce Students 1,008 Total 25% are full-time 75% are part-time

Non-

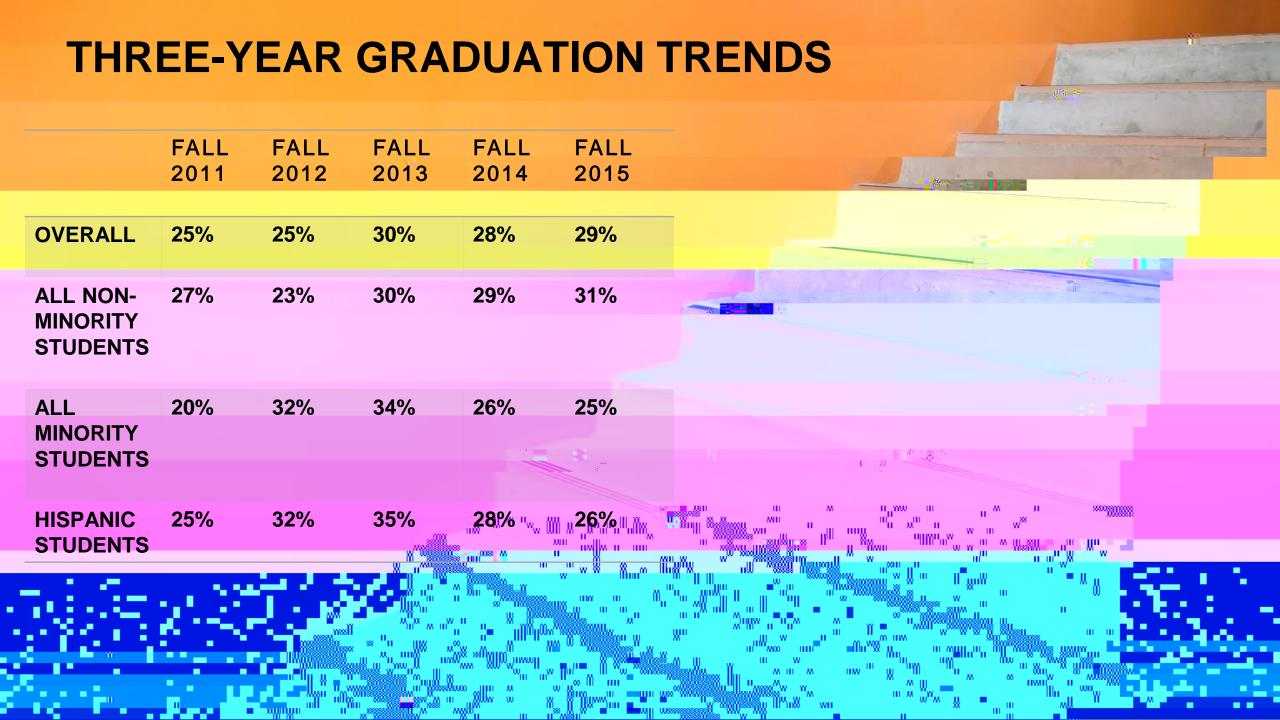


1,000 degrees issued to 905 students in FY 2019

70% of AA, AS, & AB graduates in 2017-2018 enrolled at a four year institution within one year of graduating.

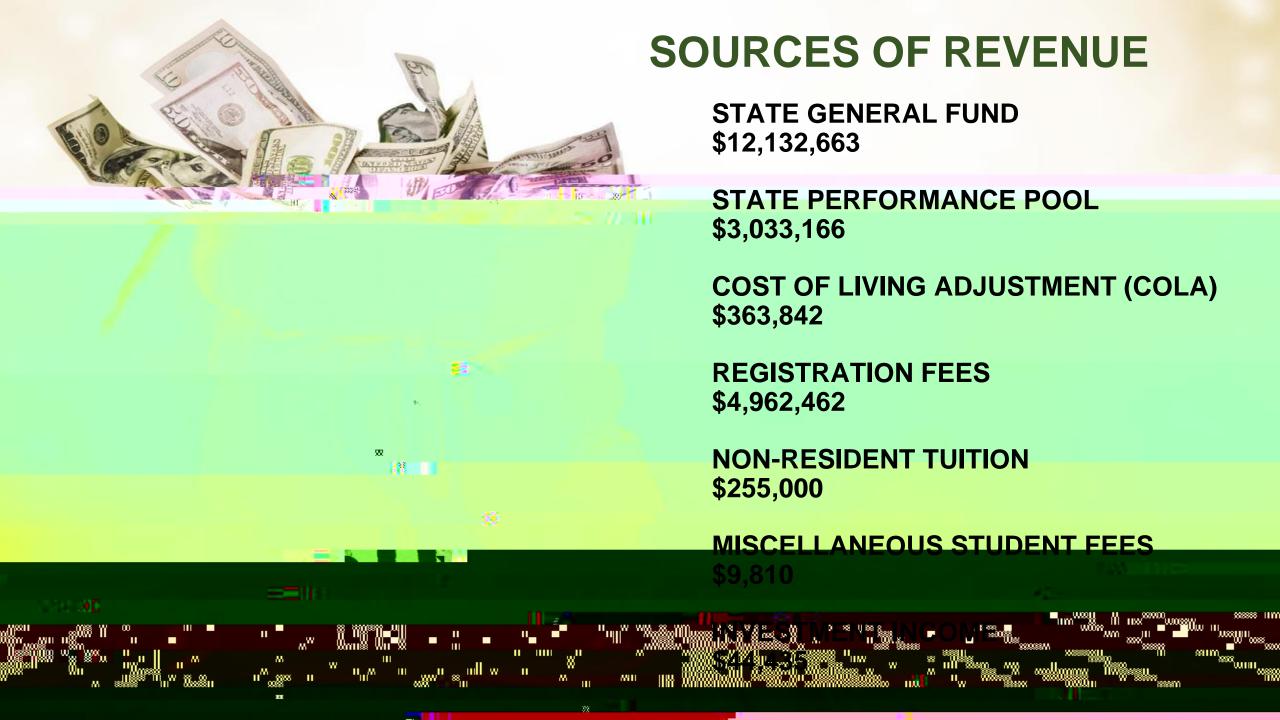
25% of IPEDS First Time, Full Time, students graduate in six years (Fall 2012 cohort).

17% increase in number of students receiving awards since FY 2014



16% reduction in funding and 103% increase in students receiving awards over last 10 years






# 

Team member salary and benefits. (\$17,883.738)

General operating budget
---(\$2,917;639)



## POTENTIAL SHORTFALL

# STRATEGIES TO MITIGATE SHORTFALL

Working on increasing enrollment, retention, and student success

Cost savings taskforce

Leadership groups working on developing cost savings items

Budget committee is reviewing expenditures and revenue



## FUNDRAISING

There has been a 300% increase in fundraising over the last nine years.

\$125,800 in FY 2011

\$423,232 in FY 2019

# INITIATIVES

- Jump Start College
- Dual Enrollment Programs
- Online Education
- Rural Education
- Nevada Promise Scholarship
- Prison Education Program
- Professional and Applied Technology
- Increased health care degree options for students

Scaling services to meet student needs

Veteran Resource Center



